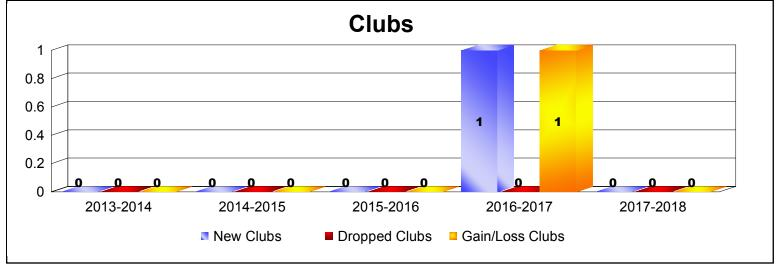
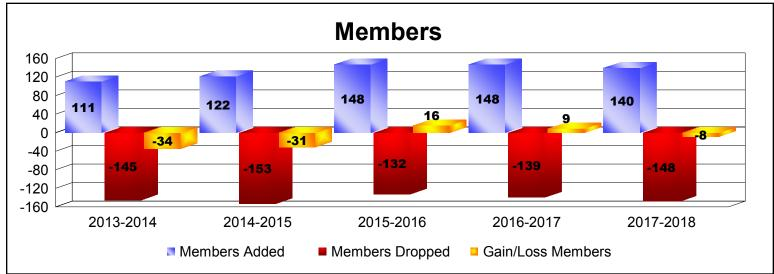
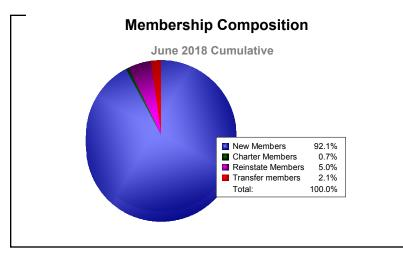
District 20 Y

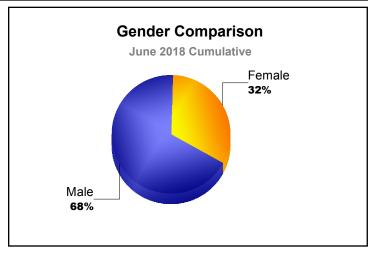
As of June 2018 Cumulative

Year	New Clubs	Dropped Clubs	Gain/ Loss Clubs	New Members	Charter Members	Reinstate Members	Transfer Members	Total Member Added	Total Members Dropped	Gain/ Loss Members
2013-2014	0	0	0	102	0	6	3	111	-145	-34
2014-2015	0	0	0	110	0	5	7	122	-153	-31
2015-2016	0	0	0	137	0	2	9	148	-132	16
2016-2017	1	0	1	114	27	4	3	148	-139	9
2017-2018	0	0	0	129	1	7	3	140	-148	-8
Average	0	0	0	118	6	5	5	134	-143	-10









MBR0065 Page 1 of 1 8/27/2018 9:26:05AM